


WOS & WCL Series

Water Treatment Systems



WOS Series

Above-Ground Water/Oil/Solids Separators

The WOS Series consists of aboveground water/oil/solids separators designed to discharge equipment and vehicle wash water into sanitary sewers.

Features:

Ozone | Stainless-steel tank | Capability of handling oil and solids | Takes up an extremely small footprint | Easy to maintain | CSA approved control panel which meets the requirements of the US and Canadian standards for an Industrial Control Panel | 1.0 HP surface-mount sump pump





CSA listed NEMA-4 rated corrosion-proof control panel for safe and reliable operation



Sloped bottom design for easier solids removal



The mechanical Water/Oil/Solids Separator is designed to remove free oils from wash water before discharging to your sanitary sewer. The water/oil/solids separators will reduce the amount of suspended solids while removing hydrocarbons to meet local sanitary sewer discharge requirements.

MODEL NUMBER	FLOW RATE	COALESCING MEDIA	TANK HOLDING CAPACITY	IN-LINE STRAINER PUMP	POWER REQUIREMENTS	DIMENSIONS (LxWxH)	SHIP WT.
W0S-15-0M10	0-15 GPM	672 sq. ft.	170 gallons	1.0 HP, 120V	120V, 1Ø, 15.0A	91x31x40in.	675 lb.
W0S-15-0M30	0-15 GPM	672 sq. ft.	170 gallons	1.0 HP, 230V	208-230V, 3Ø, 5.0A	91x31x40in.	675 lb.
W0S-30-0M10	0-30 GPM	1,152 sq. ft.	340 gallons	1.0 HP, 120V	120V, 1Ø, 15.0A	97x50x44in.	865 lb.
W0S-30-0M30	0-30 GPM	1.152 sq. ft.	340 gallons	1.0 HP. 230V	208-230V 3Ø 5.0A	97x50x44in	865 lb.

Accessories:

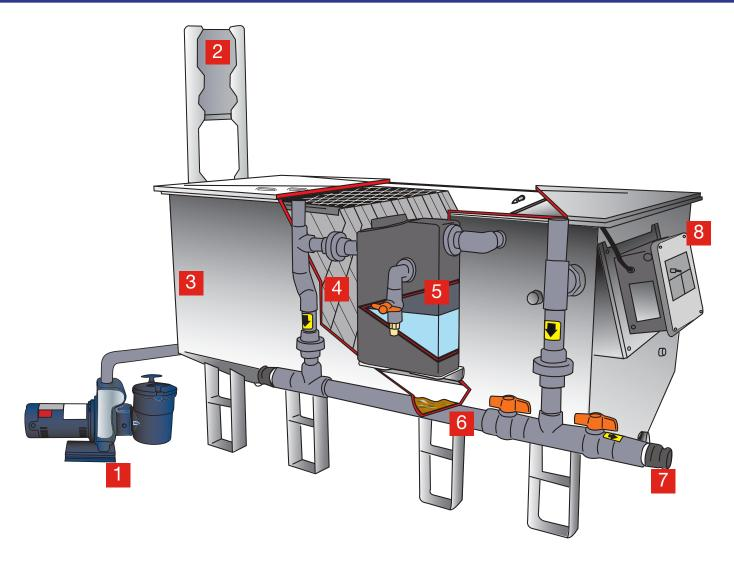
PART NUMBER	DESCRIPTION	FITS MODELS
855-0002	Replacement media - Initial chamber	WOS-15 models
855-0008	Replacement media - Main chamber	WOS-30 models
855-0009	Replacement media - Initial chamber	WOS-30 models
855-0010	Replacement media - Main chamber	WOS-15 models

Options:

PART NUMBER	DESCRIPTION	FITS MODELS
WX-0001	Continuous recirculation - Recirculates back to the pit to prevent water from becoming stagnant	All models
WX-0057	230V, 1Ø - Upgrades 120V model to operate at 230V	WOS-15-0M10
WX-0058	460V, 3Ø - Upgrades 208-230V model to operate at 460V	WOS-15-0M30
WX-0059	230V, 1Ø - Upgrades 120V model to operate at 230V	WOS-30-0M10
WX-0060	460V , 3Ø - Upgrades 208-230V model to operate at 460V	WOS-30-0M30

WOS Series

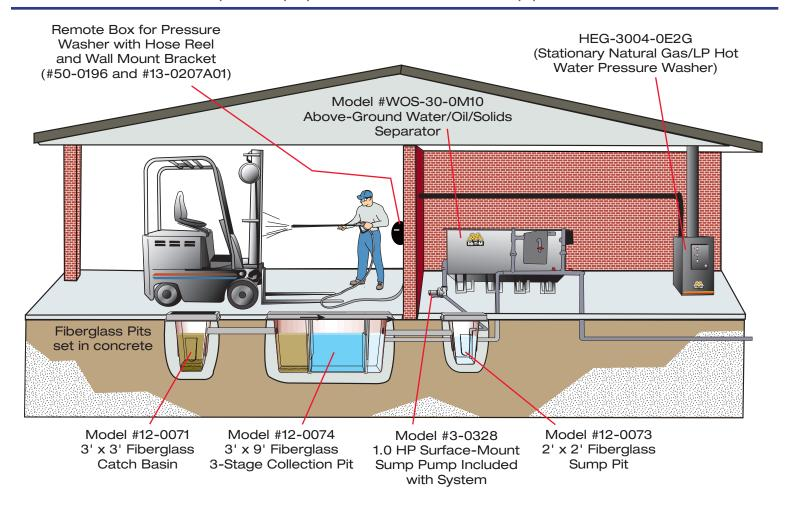
Process & Flow Description



- 1. Surface-Mount Sump Pump Untreated wash water is introduced into the system via a 1.0 HP surface-mount sump pump, which is included with the system.
- 2. Corona Discharge Ozone System As the wash water is pumped into the oil/water/solids separator and it is injected with a high concentration of ozone via a corona discharge ozone injector system for a "quick kill" of live bacteria on contact. Ozone also breaks up emulsified oils, allowing them to coalesce and float to the top of the tank for separation into the oil decanter.
- 3. Three Stage Stainless-Steel Tank As the water flows through the stainless-steel three stage oil/water/solids separator, it changes the overall flow direction several times as it flows around four vertical baffles. The water is slowed down and fine silt and solids drop to the bottom of the tank.
- 4. Bio-Film Generative Media As the water progresses through hundreds of square-feet of honey-combed-shaped meshed oleophilic (oil-attracting) coalescing media, it will change directions countless times. In this process, mechanically emulsified oil particles are attracted from the water to the oleophilic media and float to the surface.
- 5. Oil Skimmer/Decanter Once the oil floats to the water's surface, it is then skimmed into an oil decanter for easy disposal.
- 6. Sloped Solids Trap Fine silt and particles are dropped to the bottom of the sloped stainless-steel tank for easy flushing and disposal.
- 7. Discharge Port Once the water has been treated, it flows into the final chamber of the stainless-steel tank and then through a 2-inch drain line to a sanitary sewer drain in the floor.
- 8. Electrical Control Panel CSA listed NEMA-4 rated corrosion-proof control panel for safe and reliable operation.

WOS Series

Sample Equipment Wash Pad Application



The WOS Series is perfect for the following applications:

- Rental Yards

- Forklift Washing Operations

- Heavy Equipment Dealers - Aircraft Maintenance and Restoration

Trucking Facilities

- Shipyards

- Military Bases

- Municipalities/State DOTs

Truck Rental Fleets

Oil Fields

Diesel Repair Facilities

- Engine Rebuilders and Manufacturers

The Importance of a Proper Pit System

Once equipment is washed, the untreated wash water flows into your pit system. A proper pit system for your application is the first step in proper wash water treatment and a critical element in any wash water recycle system.

Consult your dealer to determine the pit system configuration that works best for your application.

WCL Series

Clarifier & Oil/Water Separators



A clarifier acts as a form of pretreatment in many systems and the cone bottom design allows for a greater settling of accumulated solids. These concentrated impurities, often referred to as sludge, will settle in the bottom of the tank for easy removal. Pretreatment makes it easier for waste water treatment systems to process water with many of the solids already removed.

+ Control panel not included.

Features:

A choice between a 300-gallon or 600-gallon cone-shaped tank for effective settling and easy handling of heavy solids | Solids separation chamber with bag filter and decanting | Oil skimmer and decanter for easy handling of oil | CSA approved control panel which meets the requirements of the US and Canadian standards for an Industrial Control Panel | 1.0 HP surface-mount sump pump





CSA listed NEMA-4 rated corrosion-proof control panel for safe and reliable operation (WCL-30D-0M10 only)



Ozone generator for a "quick kill" of live bacteria on contact (WCL-30D-0M10 only)

MODEL NUMBER	FLOW RATE	CLARIFIER TANK	OIL COALESCING AREA	POWER REQUIREMENTS	DIMENSIONS (LxWxH)	SHIP WT.
WCL-10S-0M10*+	0-10 GPM	300 gallons	48 sq. ft.	230V, 1Ø, 8.0A	48x67x97in.	641 lb.
WCL-30S-0M10*+	0-30 GPM	600 gallons	73 sq. ft.	230V, 1Ø, 8.0A	63x75x106in.	725 lb.
WCL-30D-0M10^	0-30 GPM	600 gallons	425 sq. ft.	230V, 1Ø, 13.0A	63x75x106in.	980 lb.

^0zone is included. Accessories:

*Float consists of 230V plug.

PART NUMBER	DESCRIPTION	FITS MODELS
855-0015	Treated-water storage tank - 80-gallons, for transferring water to the next process or point of discharge	All models
855-0016	Treated-water storage tank - 165-gallons, for transferring water to the next process or point of discharge	All models
RC-0005-0001	Mezzanine stand - For convenient access to the oil skimmer and to the top portion of the tank	WCL-30 models

WCL Series

Process & Flow Description

- 1. Clarifier Tank A 300-gallon or 600-gallon cone-shaped clarifier settles solids. Free-floating oils are removed via a suspended oil skimmer. Model WCL-30D-0M10 has 425 sq. ft. of oil coalescing media to help capture mechanically emulsified oil.
- 2. Electrical Control Panel CSA listed NEMA-4 rated corrosion-proof control panel for safe and reliable operation. (Standard on WCL-30D-0M10)
- 3. Corona Discharge Ozone Injection For odor control and breaking emulsified oils, the WCL-30D-0M10 comes with a corona discharge ozone generator. The ozone generator has an output of 0.5 grams per hour of ozone for a "quick kill" of live bacteria on contact. Ozone also breaks up emulsified oils, allowing them to coalesce and float to the top of the tank for separation into the oil decanter.
- **4.** Treated-Water Holding Tank (Accessories #855-0015, 80-gallon capacity and #855-0016, 165-gallon capacity) Treated-water holding tank for transferring water to the next process or point of discharge.

5. Solids Separation Chamber - Solids from the wastewater stream settle at the base of the clarifier tank. With the opening of a single valve, solids are easily dropped into a bag filter in the solids separation chamber for effective capture and easy disposal. The bag filter is suspended on a dewatering tray with drainage returning to the in-ground collection pits.

 Surface-Mount Sump Pump -Untreated wash water is introduced into the system via a 1.0 HP surface-mount sump pump, which is included with the system.

7. Oil Decanter - Oil skimmed from the surface of the clarifier tank is captured in a conveniently located oil decanter. Oil can be easily removed for appropriate disposal.

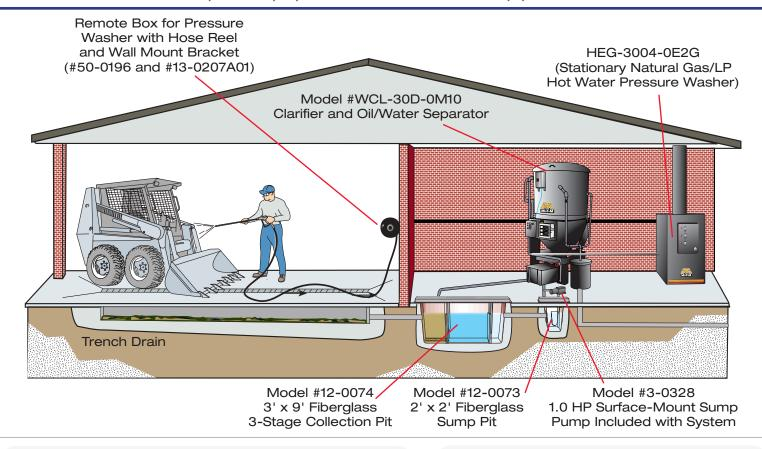
8. Mezzanine Stand

(Accessory #RC-0005-0001) A maintenance ladder and platform is available for the WCL-30 Series for convenient access to the oil skimmer and to the top portion of the tank.



WCL Series

Sample Equipment Wash Pad Application



The WCL Series is perfect for the following applications:

- Rental Yards
- Golf Courses
- Heavy Equipment Dealers
- Trucking Facilities
- Military Bases
- Truck Rental Fleets
- Diesel Repair Facilities
- Forklift Washing Operations
- Aircraft Maintenance and Restoration
- Shipyards
- Municipalities/State DOTs
- Oil Fields
- Engine Rebuilders and Manufacturers

The Importance of a Proper Pit System

Once equipment is washed, the untreated wash water flows into your pit system. A proper pit system for your application is the first step in proper wash water treatment and a critical element in any wash water recycle system.

Consult your dealer to determine the pit system configuration that works best for your application.

In-Ground Fiberglass Pit Systems

PART NUMBER	PIT SIZE (FT.)	DESCRIPTION	SHIP WT.
12-0074	3x9x4.5	3-stage collection pit, fiberglass, 600-gallon capacity	480 lb.
12-0223	3x9x4.5	3-ft. x 9-ft. baffleless pit, fiberglass, 600-gallon capacity	480 lb.
12-0238	3x9x4.5	2-stage collection pit with single baffle, fiberglass, 600-gallon capacity	480 lb.
12-0244	3x9x4.5	3-stage collection pit with middle weir and third baffle, fiberglass, large solids settling area, 600-gallon capacity	480 lb.
20-0635A01	Fits 3x9	Above-ground external brace kit, #12-0074	250 lb.
20-1505A01	Fits 3x9	Pit liner assembly, painted; 2 qty. are required	45 lb.
56-0032	Fits 3x9	Aluminum hinged diamond plate cover with 3 frame sections	100 lb.
RC-0001-0003	Fits 3x9	Brace kit for installation of 3-stage collection pit	200 lb.
RC-0018-0001*	Fits 3x9	Steel grating for pit; 3,060 lb./ft.2 uniform load rating	546 lb.
RC-0018-0002*	Fits 3x9	Steel grating for pit with steel cover; 3,060 lb./ft.2 uniform load rating	680 lb.
*May combine RC-0	018-0001 and R	C-0018-0002 to have both open and closed sections for the 3'x9' pits.	
12-0071	3x3x4.5	Catch basin, fiberglass, 100-gallon capacity	190 lb.
20-0480A01	Fits 3x3	Steel grating for pit, 2 sections; 6,250 lb./ft.2 uniform load rating, H-20 load rated	250 lb.
20-0733A01	Fits 3x3	Above-ground external brace kit	250 lb.
20-1553A01	Fits 3x3	Pit liner assembly, painted	26 lb.
56-0031	Fits 3x3	Aluminum diamond plate cover and frame	30 lb.
RC-0001-0002	Fits 3x3	Brace kit for installation of 3-ft. x 3-ft. pit	150 lb.
12-0073	2x2x3	Sump pit, fiberglass, 50-gallon capacity	92 lb.
20-0479A01	Fits 2x2	Steel grating for pit; 6,660 lb./ft.2 uniform load rating, H-20 load rated	100 lb.
56-0030	Fits 2x2	Aluminum diamond plate cover and frame	60 lb.
RC-0001-0001	Fits 2x2	Brace kit for installation of 2-ft. x 2-ft. pit	75 lb.
Additional product in	formation availab	ole in the Pit Systems Brochure.	



ation available in the Fit Oystems Brochare.

WOS & WCL Series

Application





5500 Commerce Blvd. Suite A Rohnert Park, CA 94928 (707) 793-4800 www.WaterForReuse.com info@usHydroTech.com

